DWS Concept DJE Responsible Invest TFD

Investing responsibly in equities and bonds



Minimum Investment	None ¹
Fund Facts	
ISIN	LU2330503348
WKN	A3CM5U
Bloomberg	DWDRITE LX
Asset Class	Fund EUR Flexible Allocation - Global
Minimum Equity	none
Partial Exemption of Income ²	none
Investment Company ³	DWS Investment S.A.
Fund Management	DJE Kapital AG
Type of Share	payout ³
Financial Year	01/01 - 31/12
Launch Date	01/06/2021
Fund Currency	EUR
Fund Size (30/04/2024)	35.69 million EUR
TER p.a. ²	0.75%
TI: 1 6 1/6 1	. 500 (

This sub-fund/fund promotes ESG features in accordance with Article 8 of the Disclosure Regulation (EU Nr. 2019/2088).⁴

Ratings & Awards⁵

FNG Award 2024

Awarded with 2 stars (of 3) by Forum Nachhaltige Geldanlagen (Forum Sustainable Investments)

Investment Strategy

The DWS Concept DJE Responsible Invest is a balanced fund that invests worldwide in equities (min. 25%) and bonds of sustainable companies (green bonds). Companies that exert a positive influence on society through products, processes or special commitment are considered sustainable. In addition, the fund may only invest in companies whose CO2 emissions are below very strict limits. This CO2 filter manifests itself in a very low carbon footprint at fund level. Investments in green bonds are bonds whose proceeds flow into pre-defined green projects - these can include reforestation projects, the establishment of recycling cycles or the improvement of drinking water treatment. The fund is fully geared to globally valid sustainability requirements.

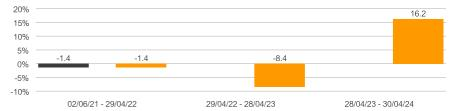
Performance in % since inception (02/06/2021)

■ DWS Concept DJE Responsible Invest TFD



Rolling Performance over 10 Years in %

- Fund (net) in consideration with the maximum issue surcharge of 0.00%
- Fund (gross) DWS Concept DJE Responsible Invest TFD



Performance in %

	MTD	YTD	1 Yr	3 Yrs	5 Yrs	10 Yrs	SI
Fund	-0.08%	6.27%	16.24%	-	-	-	5.00%
Fund p.a.	-	-	-	-	-	-	1.69%

Source for all performance data: Anevis Solutions GmbH, own illustration. As at: 30/04/2024.

The Funds are actively managed by DJE and, where a benchmark index is indicated, without reference to it. The presented charts and tables concerning performance are based on our own calculations according to the gross performance (BVI) method² and illustrate past development. Past performance is not indicative for future returns. The BVI method takes into account all costs incurred at the fund level (e.g. management fees), the net performance and the issue fee. Additional individual costs may be incurred at the customer level (e.g. custodian fees, commission and other charges). Model calculation (net): an investor wishes to purchase shares for Euro 1,000. With a maximum issue surcharge of 0.00%, he has to spend a one-off amount of Euro 0.00 when making the purchase. In addition, there may be custodian costs that reduce performance. The custodian costs are decided by your bank's price list and service charges

Page 1 | 4 www.dje.de

^{1 |} limited group of investors

^{2 |} The fiscal treatment depends on the personal circumstances of the respective client and can be subject of change in the fifture

 $^{3\}mid$ see also on (www.dje.de/DE_en/fonds/fondswissen/glossar) $4\mid$ see also on (www.dje.de/en-de/company/about-us/Invest-sustainably/)

^{5 |} Awards and many years of experience do not guarantee investment success. Sources on homepage

⁽https://www.dje.de/en-de/company/about-us/awards-

DWS Concept DJE Responsible Invest TFD

Investing responsibly in equities and bonds



Asset Allocation in % of Fund Volume

Stocks	74.80%
Bonds	24.00%
Cash	1.20%
	As at: 28/03/2024

The asset allocation may differ marginally from 100% due to the addition of rounded figures.

Country allocation total portfolio (% NAV)

39.50%
28.40%
8.10%
5.90%
4.20%

As at: 28/03/2024.

Fund Prices per 30/04/2024

Bid	102.74 EUR
Offer	102 74 FUR

Fees

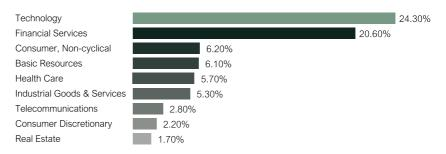
Initial Charge	0.00%
All-in fee p.a.	0.70%

Risk Class (SRI 1-7)1

Low Risk High Risk

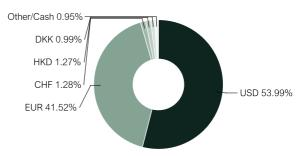


Top 10 Equity Sectors in % of Fund Volume



As at: 28/03/2024.

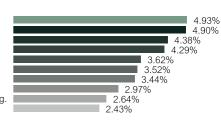
Currency Exposure (% NAV)



Data: Anevis Solutions GmbH, own illustration. As at: 28/03/2024. Note: Cash position is included here because it is not assigned to any country or currency.

Top Ten Holdings in % of Fund Volume

Amazon.com
Gold Fields ADR
Lam Research Corp.
Microsoft Corp.
Alphabet Cl.C
Allianz
JPMorgan Chase & Co.
SAP
Münchener Rückversicherungs-Gesellschaft Vink.Reg.
NVIDIA Corp.



As at: 30/04/2024. When buying a fund, one acquires shares in the said fund, which invests in securities such as shares and/or in bonds, but not the securities themselves.

Risk Measures¹

Standard Deviation (2 years)	10.83%	Maximum Drawdown (1 year)	-4.01%
Value at Risk (99% / 20 days)	-7.07%	Sharpe Ratio (2 years)	-0.34

As at: 30/04/2024.

Target Group

The Fund is Suitable for Investors

- + with medium to long-term investment horizon
- + who wish to orient their investment in shares and bonds towards ESG criteria
- + who are looking for flexibility in portfolio design

The Fund is not Suitable for Investors

- with a short-term investment horizon
- who seek safe returns
- who are not prepared to accept increased volatility

Page 2 | 4 www.dje.de

^{1 |} See Key Information Document (PRIIPs KID) under https://www.dje.de/en-de/investment-funds/productdetail/LU2330503348#downloads

DWS Concept DJE Responsible Invest TFD

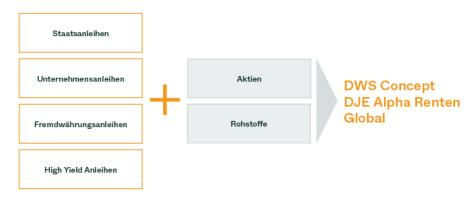
Investing responsibly in equities and bonds



Investment Approach

DJE works with MSCI ESG Research, a leading international provider of environmental, social and governance (ESG) analysis and ratings. The investment universe is examined on the basis of ESG filters. The fund management of the DWS Concept DJE Responsible Invest analyzes the closer selection qualitatively and invests in what it considers to be the most promising ESG leading stocks. Excluded are companies that violate United Nations regulations on human rights, labour rights and environmental protection or that generate more than 5% of their sales through weapons, gambling, nuclear energy, power plant coal or genetically modified seeds. On the equity side, the focus is on companies that have a positive impact on society and the environment. On the bond side, the fund invests primarily in "green bonds", i.e. bonds issued by companies that meet ESG criteria. Investment in government bonds is not the focus of attention, but is possible, provided there are no exclusion criteria such as high corruption, lack of freedom of the press or weak civil rights.

The three components of sustainability: ESG



The evaluation of MSCI ESG Research can not be displayed here for legal reasons.

Source: Bloomberg

Opportunities

- + Profit from the long-term investment trend Sustainability
- + Experienced fund manager with an approach based on fundamental, monetary and market analysis (FMM), enhanced by ESG filters
- Participation in the growth opportunities of the equity and bond markets no fixation on a region or a Country
- Ongoing adjustment of the portfolio to the expected market conditions for strategic risk diversification

Risks

- No guarantee that securities of companies considered sustainable will perform above average
- Equities carry risk of stronger price declines
- Price risks of bonds with rising interest rates
- Currency risks due to foreign share
- Country, credit and liquidity risks of issuers

Page 3 | 4 www.dje.de

DWS Concept DJE Responsible Invest TFD

Investing responsibly in equities and bonds



Fund Manager



Richard Schmidt Responsible Since 01/06/21

Richard Schmidt joined DJE in 2019. He has many years of experience in multi-asset fund management and manages the DWS Concept DJE Responsible Invest. He is also Head of Portfolio Management Institutional Clients and responsible for a number of institutional mandates.

DJE Kapital AG

DJE Kapital AG is part of the DJE Group, can draw on around 50 years of experience in asset management and is today one of the leading bank-independent financial service providers in German-speaking Europe. Our investment strategy, both in equities and bonds, is based on the FMM method developed in-house: a systematic analysis which takes three views on securities and the financial markets – fundamental, monetary and market-technical. DJE follows sustainability criteria when selecting securities, takes into account selected sustainable development goals, avoids or reduces adverse sustainability impacts and is a signatory to the United Nations "Principles for Responsible Investment".

Signatory of:



Contact

DWS Investment GmbH +49 69 910-12371 info@dws.de www.dws.de DJE Kapital AG +49 89 790453-0 info@dje.de www.dje.de

Monthly Commentary

After a strong first quarter, the international stock markets largely went into reverse in April. The stock markets were primarily burdened by the development of US inflation. In March, the inflation rate rose to 3.5% (February: 3.1%) compared to the same month in the previous year. The US economy grew by 1.6% in the first quarter compared to the previous quarter - weaker than expected, but significantly stronger than the eurozone, whose economy grew by 0.3% and was thus able to avoid a technical recession. As a result, expectations for interest rate cuts in the US declined even further and largely changed to the view that the US key interest rate plateau would remain at the current level of 5.25 to 5.50% for the time being. For the eurozone, however, the markets continue to expect a rate cut in June. The markets were also kept on tenterhooks by Iran's attack on Israel and the Israeli response, which caused the VIX volatility index to spike to its highest level of the year and briefly pushed up the oil price. The price of gold also continued to rise. As the equity markets corrected, risk premiums for corporate bonds and US high-yield bonds widened on the bond markets and interest rates for high-quality government bonds rose. The DWS Concept DJE Responsible Invest fell moderately by -0.08% in this market environment. On the global equity market, only four sectors were able to escape the negative trend and end the month with a positive result: Basic Materials, Utilities, Energy and Food & Beverages. The weakest results came from the property, media, telecommunications and consumer goods & services sectors.

Legal Information

This is a marketing advertisement. Please read the prospectus of the relevant fund and the PRIIPsKID before making a final investment decision. This also contains detailed information on opportunities and risks. These documents can be accessed free of charge in English at www.dws.com under the relevant fund. A summary of investor rights can be accessed in English free of charge in electronic form on the website at www.dws.com/footer/legal-resources/. The funds described in this marketing announcement may have been notified for distribution in different EU Member States. Investors should note that the relevant management company may decide to discontinue the arrangements it has made for the distribution of the units of your funds in accordance with Directive 2009/65/EC and Article 32a of Directive 2011/61/EU. All information published here is for your information only, is subject to change and does not constitute investment advice or any other recommendation. The sole binding basis for the acquisition of the relevant fund is the above-mentioned documents in conjunction with the associated annual report and/or the semi-annual report.

The source of all information and responsibility for its content and preparation lies with DJE Kapital AG, unless otherwise stated. The Management Company and Distributor of the Fund is DWS Investment GmbH. The statements contained in this document reflect the current assessment of DJE Kapital AG. The opinions expressed are subject to change without notice. All information in this overview has been provided with due care in accordance with the state of knowledge at the time of preparation. However, no guarantee or liability can be assumed for the correctness and completeness.

Page 4 | 4 www.dje.de